

CoverCO Review Board Meeting Saphia Elfituri, Public Affairs Manager December 14, 2020



ConnectforHealthCO.com

CoverCO Overview

Virtual conference was held from October 6-October 8.

Sessions

- Conference theme was self-care and reconnecting
- 23 breakout sessions, which included region-specific sessions
- 3 general sessions, including keynote, policy conversation, and trauma informed work
- Meet-ups, including regional rates overview, PEAK office hours, and "coffee lounges"

Attendance and Engagement

- 607 people registered
- 541 people downloaded the app
- 241 people, on average, attended live sessions at any given time



CoverCO 2020 Evaluation





Covering Kids and Families evaluated CoverCO 2020 using session feedback surveys for breakout sessions, as well as a post-conference evaluation survey. This report summarizes attendee feedback from these surveys.



Keynote: The Culture of Self-Care

43 responses

- ➢ How would you rate the speaker's presentation overall (1-10)? 9.40
- To what extend did you find the information presented by the speaker informative (1-5)? 4.79

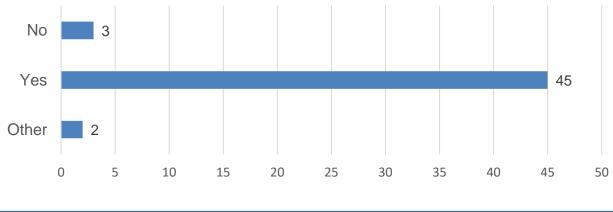


Policy Conversation

50 responses

- How would you rate this session overall? Average rating (1-10): 8.72
- ➢ To what extent did you find the policy conversation informative (1−5)? 4.5
- Do you feel like you have a better foundation/understanding of the current health care policy environment after attending this session?

#COUERCO



Session Feedback

For all breakout sessions, attendees were asked to rate the session on a 1-5 scale (1 being poor, 5 being excellent).

Highest-Rated Sessions

- 1. Doing Trauma-Informed Work (5.00)
- Guiding People Through Transitions in Coverage During a Pandemic (4.93)
- Supervising a Remote Workforce (4.82)
- Outreach in a Virtual Environment (4.75)

Lowest-Rated Sessions

- 1. Broker Portal and Book of Business Updates (3.92)
- 2. C4H System Updates (4.30)
- 3. Safety Net Access for Immigrants and their Families (4.32)



#COVERCO

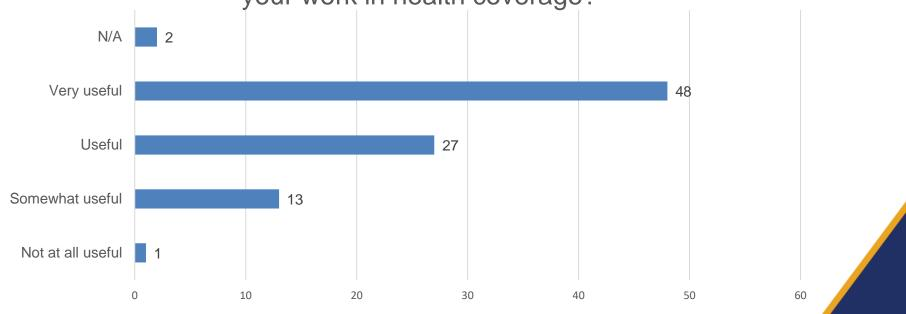
Post-Conference Survey

91 responses (15% of CoverCO registrants)

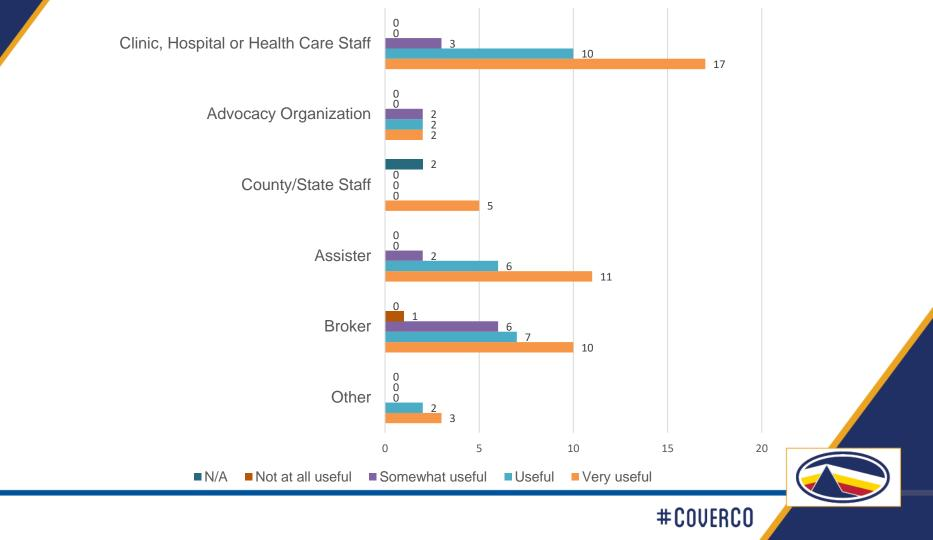
Respondents' rolls in health coverage:



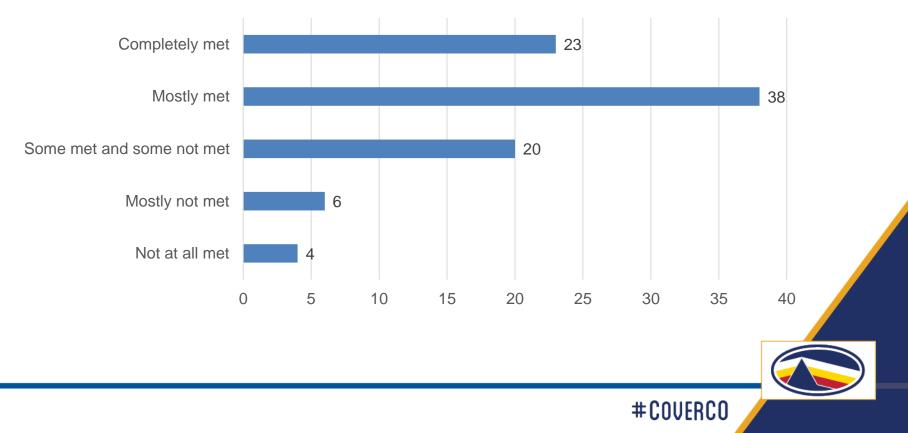
To what extend did you find CoverCO 2020 useful for your work in health coverage?



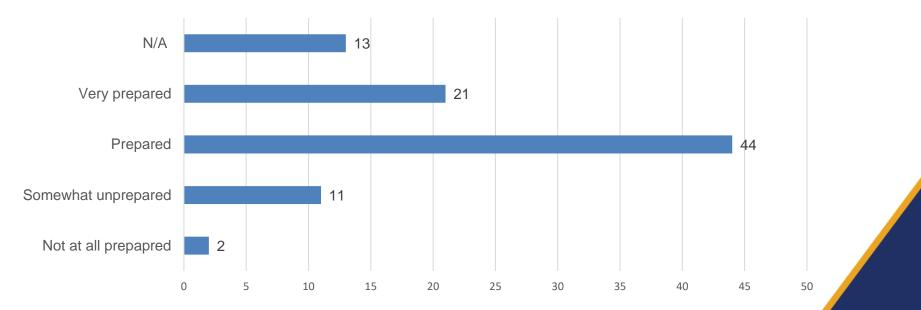
#COVERCO



To what extent were your goals for attending the conference met?



As a result of your participation in CoverCO 2020, how prepared do you feel for virtually enrolling clients?



#COVERCO

As a result of your participation in CoverCO 2020, how prepared do you feel for the end of the Public Health Emergency?

